

Installation Instructions

Self-fusing Weatherproofing Tape

Bulletin 7559565

Revision C

Page 1 of 2



Part number	Description	Quantity
FT-TR	030" v 1 5" v 15' Black	2 rolls ner kit

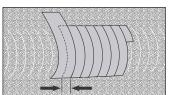
Note: Each roll of tape will accommodate one jumper to feeder connection and two jumper to antenna connections.

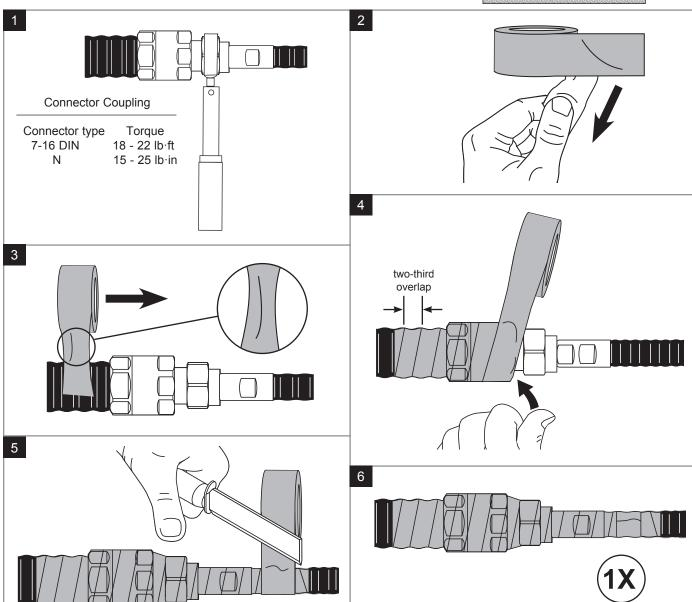
When removing the weatherproofing from connections, take precautions to not cut through the jacket of the coaxial cable. If the jacket is cut, the rewrapping should start at the point of the exposed copper outer conductor.

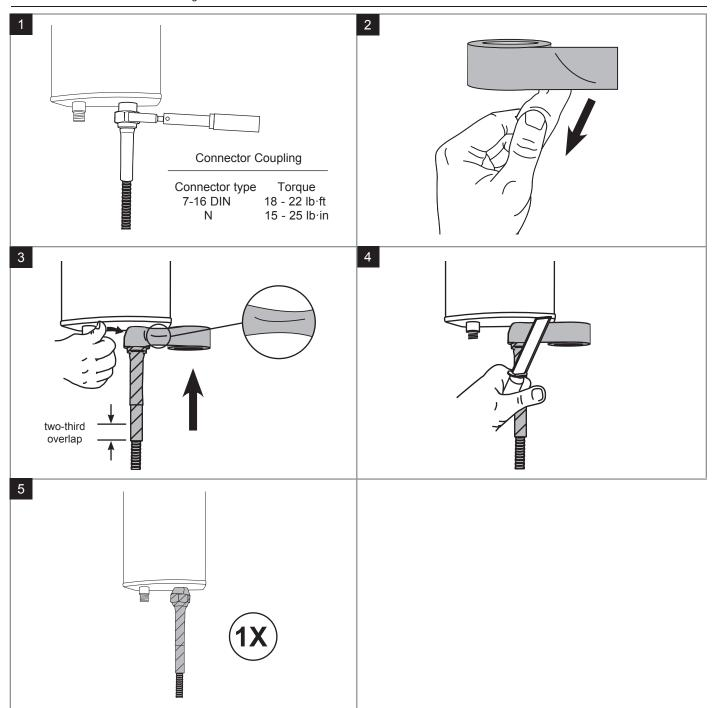
Installation Tips

- When applied, the tape must be above 32°F (0°C) to ensure adhesion. Keep tape warm by carrying in coat pockets.
- · Stretch the tape only enough to provide a smooth wrap.
- Smooth each wrapped layer with your hands to ensure full adhesion.
- Do not pull the tape to tear it always cut it. Pulled tape eventually unravels, decreasing protection.
- · Ensure complete coverage of coupling transition.
- · When wrapping tape, overlap the tape to two-third.

Tape overlap







ANDREW an Amphenol company

2601 Telecom Parkway, Richardson, Texas, 75082, USA www.andrew.com

Technical Support

+1 888 297 6433, Option 3 (Toll Free US and Canada) awpnarsupport@andrew.com

Notice: ANDREW disclaims any liability or responsibility for the results of improper or unsafe installation, inspection, maintenance, or removal practices.

Aviso: ANDREW no acepta ninguna obligación ni responsabilidad como resultado de prácticas incorrectas o peligrosas de instalación, inspección, mantenimiento o retiro.

Avis: ANDREW décline toute responsabilité pour les conséquences de procédures d'installation, d'inspection, d'entretien ou de retrait incorrectes ou dangereuses.

ANDREW lehnt jede Haftung oder Verantwortung für Schäden ab, die aufgrund unsachgemäßer Installation, Überprüfung, Wartung oder Demontage auftreten.

Atenção: A ANDREW abdica do direito de toda responsabilidade pelos resultados de práticas inadequadas e sem segurança de instalação, inspeção, manutenção ou remoção.

Avvertenza: ANDREW declina eventuali responsabilità derivanti dell'esecuzione di procedure di installazione, ispezione, manutenzione e smontaggio improprie o poco sicure.

注意: ANDREW 公司申明對於不恰當或不安全的安裝、檢驗、維修或採卸操作所導致的后果不負任何義務和責任